
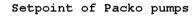
# Dairy Spares

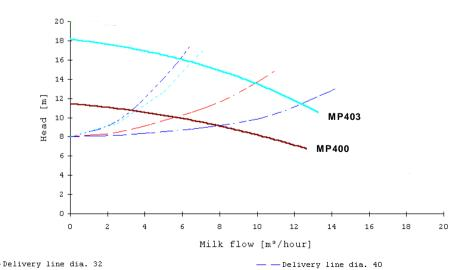
# Stainless Steel Milk Pumps From Dairy Spares Ltd

Dairy Spares Limited Unit 1, Civic Industrial Park Waymills, Whitchurch Shropshire SY13 1TT

Telephone: **01948 667676** Facsimile: **01948 666505** email: sales@dairyspares.co.uk







## Dairy Spares Offer a Range of Packo Milk Pumps

Packo centrifugal milk pumps are known and respected throughout the dairy and chemical industries for their performance and reliability.

Electrolytically polished stainless steel pump heads ensure maximum hygiene and resistance from corrosion and chemicals.

Electric motors chosen for their matched performance to the required pumping capacity. With mechanical seals and non return flap valves.

#### Standard Milk Pump MP400:

Inlet Ø 32 mm, Outlet Ø 22 mm to suit 32 mm delivery line outlets.

Capacity 9m<sup>3</sup>/h at 100 kPa and 5m<sup>3</sup>/h at 50 kPa.

Electric motor single phase 0.55 kW IP55 240V 4.1Amp.

### High Cap Milk Pump MP403:

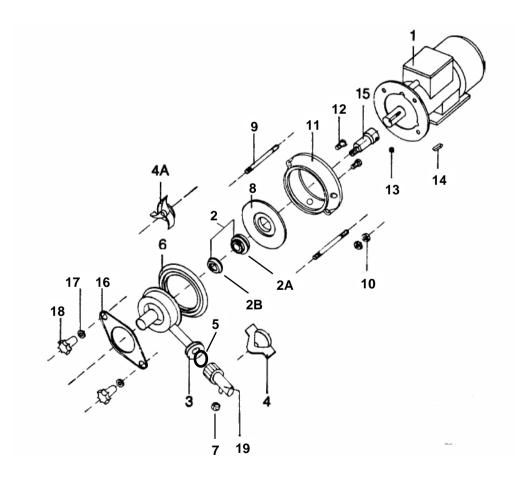
Inlet Ø 50 mm, Outlet Ø 25 mm to suit 32 mm and 40 mm delivery line outlets.

Capacity 14m<sup>3</sup>/h at 100 kPa and 10m<sup>3</sup>/h at 50 kPa.

Electric motor single phase 0.75 kW IP55 240V 4.1Amp.

---- Delivery line dia 32 with single stage precooler 💿 ----- Delivery line dia. 40 with single stage preco

Pump Description	DS code	
Standard Packo Milk Pump 32mm Ø inlet, 0.55kW 1 phase	MP400	
High Cap Packo Milk Pump 50mm Ø inlet, 0.75kW 1 phase	MP403	
Milk Pump Mounting	DS code	
Milk Pump Mounting Bracket	MP440	
S/S Milk Pump Cover	MP441	



Milk Pump Outlets (1 required with each model)	DS code
Straight 32mm Ø Outlet with drain	MP429
Straight 40mm Ø Outlet with drain	MP430
Angled 32mm Ø Outlet with drain	MP431
Angled 40mm Ø Outlet with drain	MP432
Service Kits	DS code
Standard Milk Pump Service Kit MP04/30/31/33 Combined	MP37
High Cap Milk Pump Service Kit MP04/30/31/36 Combined	MP38

\_ \_ \_ \_ \_ \_

ltem	Description	DS code STANDARD	DS code HIGH CAP
1	Electric Motor 0.55 kW, 1 Phase, 4.1 Amp	MP411	
	Electric Motor 0.75 kW, 1 Phase, 4.1 Amp		MP501
2	Milk Pump Ceramic and Mechanical Seal Kit	MP32	MP32
2A	Mechanical Back plate Seal	MP30	MP30
2B	Ceramic Impellor Seal	MP31	MP31
3	Pump Casing	MP413	MP503
4	Impellor 2 Blade	MP414	
4A	Impellor 3 Blade		MP504
5	Non Return Flap Valve	MP04	MP04
6	Front Plate Gasket	MP33	MP36
7	Nylon Drain Valve 3/8 BSP	MP417	MP417
8	Back Plate	MP418	MP508
9	Stud Shaft M10 (x2)	MP419	MP509
10	Nut M10(x4)	MP420	MP420
11	Flange	MP421	MP511
12	Bolt M8 x 16 (x2)	MP422	MP422
13	Grub Screw M6 x 8	MP423	MP113
14	Shaft Key	MP424	MP514
15	Shaft Extension	MP425	MP515
16	Clamp Plate	MP426	MP516
17	Washer 10mm (x2)	MP427	MP427
18	Hand nut (x2)	MP428	MP428
19	Straight 32mm Outlet with Drain	MP429	MP429